Residence Hall Safety Survey Results

April, 2018





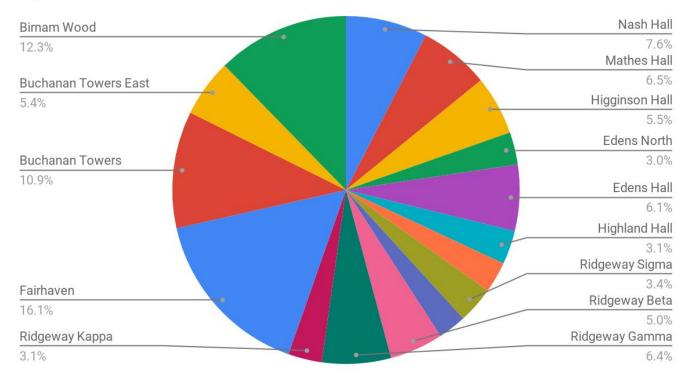
Context

Residents were given the opportunity to partipate in an online safety assessment, created by the AS Productions Assistant Director for Marketing and Assessment. After student concern arose for safety on campus, this survey was created in hopes of identifying key areas of concern as brainstormed by AS VP for Student Life in conjunction with Environmental Health and Safety, Residence Life and the Residence Hall Association. RHA distributed and advertised the survey, open for about a month, in addition to providing 3 gift cards for randomly selected participants!

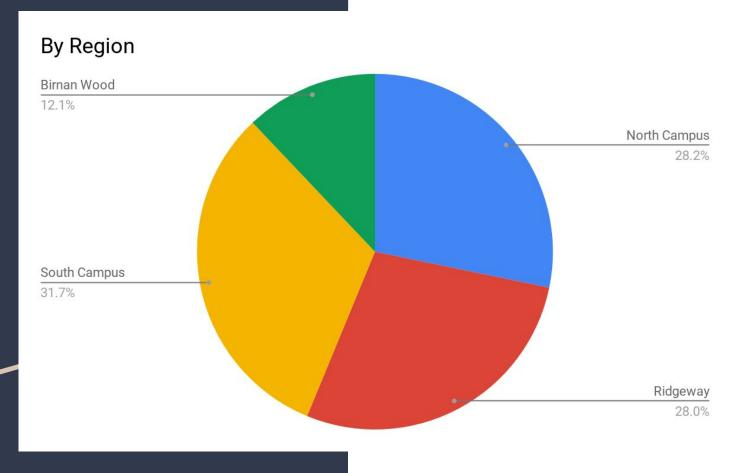
Survey Participants

779 (out of about 4,000) on-campus students responded

By Resident Hall



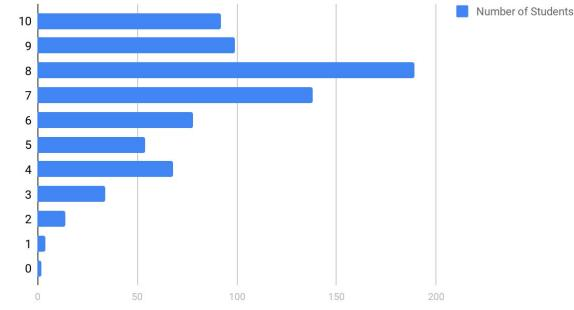
Another Perspective



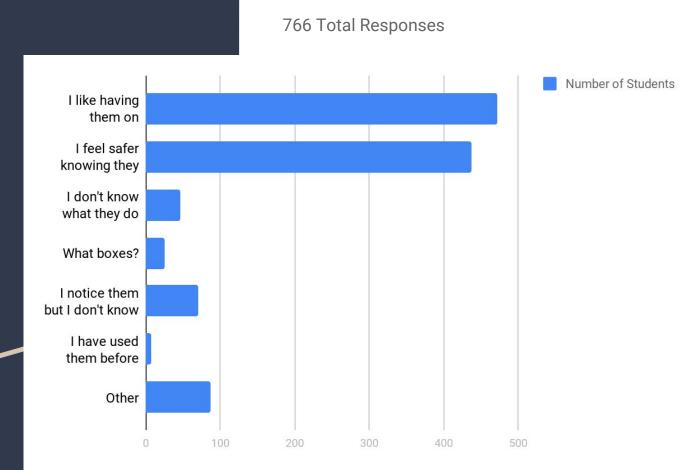
How general, in safe, do you feel living on campus?

772 answered, with the average being a "7" on a scale of 1-10 $\,$

How Safe from 0-10



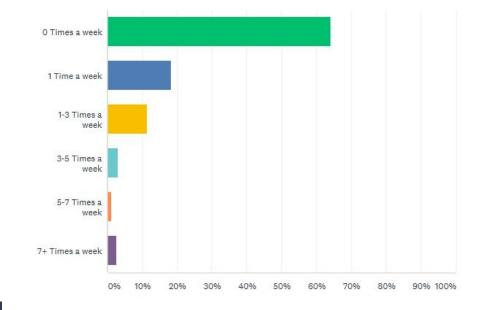
How do you feel about the Blue Light Phone Call Boxes around campus?



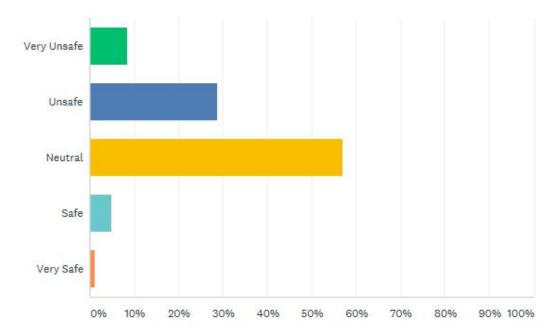
How often do you see entrance/exit doors to halls propped/left open?

Answered: 764

Skipped: 16

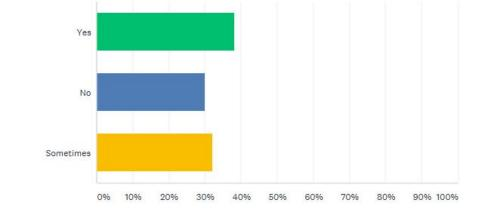


How do propped/left open doors make you feel in regards to safety? Skipped: 508



Do you feel comfortable telling someone Answered: 271 to close a propped open door?

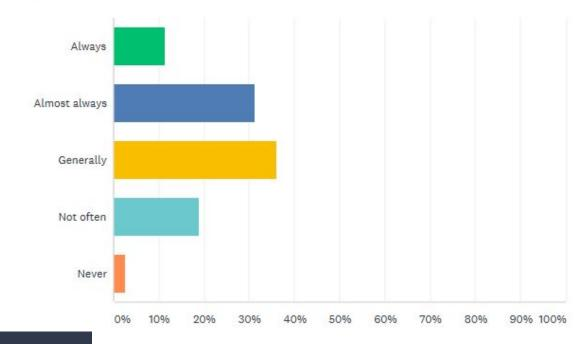
Skipped: 509



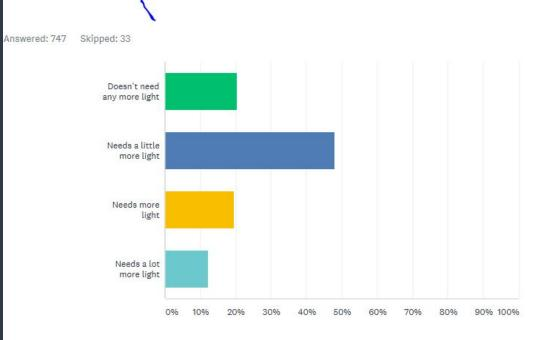
ANSWER CHOICES	 RESPONSES 	•
✓ Yes	38.01%	103
✓ No	29.89%	81
✓ Sometimes	32.10%	87
TOTAL		271

How often do you hold the door open for others? Answered: 272

Skipped: 508



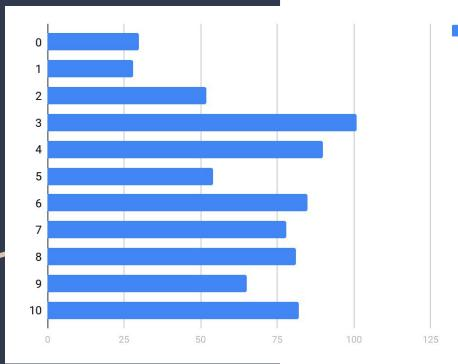
Do you feel campus has enough light?



 RESPONSES 	•
20.35%	152
47.93%	358
19.54%	146
12.18%	91
	747
	20.35% 47.93% 19.54%

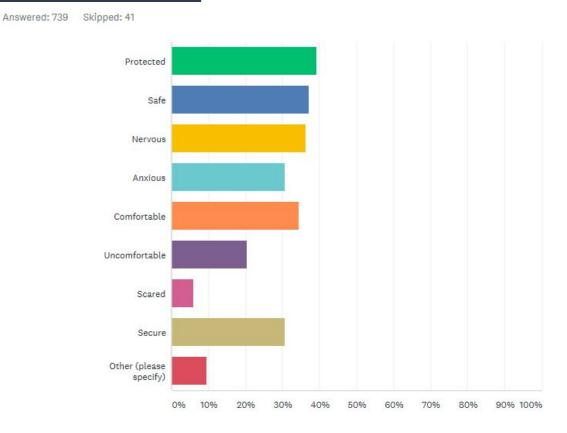
How comfortable are you walking to your hall at night?

746 responses, average falling at about 6

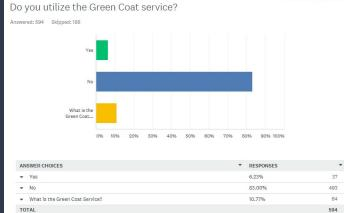


Number of Students

How do you feel when you see police on campus?

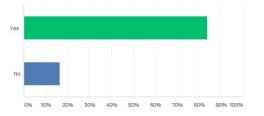


Green Coats



Would it be beneficial to get to know the Green Coats before utilizing the service?

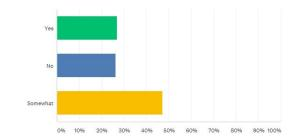
Answered: 680 Skipped: 100



ANSWER CHOICES	▼ RESPONSES	•
✓ Yes	83.68%	569
✓ No	16.32%	111
TOTAL		680

Would increasing Green Coat presence make you feel more safe?

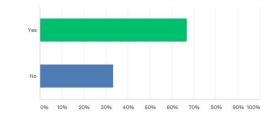
Answered: 679 Skipped: 101



ANSWER CHOICES	 RESPONSES 	•
 Yes 	26.80%	182
▼ No	26.22%	178
✓ Somewhat	46.98%	319
TOTAL		679

Do you feel comfortable calling/using the Green Coat service?

Answered: 680 Skipped: 100

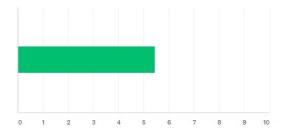


ANSWER CHOICES	 RESPONSES 	*
✓ Yes	66.76%	454
✓ No	33.24%	226
TOTAL		680

Cameras

On a scale of 1-10, how comfortable are you with security cameras in areas in which you live and/or around campus?

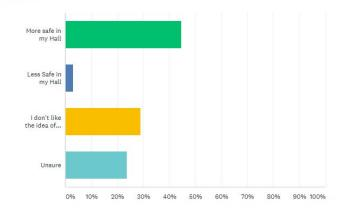
Answered: 696 Skipped: 84



ANSWER CHOICES	•	AVERAGE NUMBER	*	TOTAL NUMBER	*	RESPONSES	•
F	Responses		5		3,797		696
Total Respondents: 696							

Would Security Cameras on the entrances/exits of your Resident Hall make you feel more or less safe?

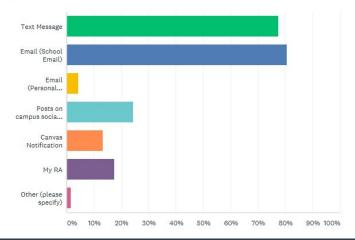
Answered: 730 Skipped: 50



ANSWER CHOICES	 RESPONSES 	-
▼ More safe in my Hall	44.52%	325
▼ Less Safe in my Hall	3.01%	22
▼ I don't like the idea of Security Cameras in the Halls	28.90%	211
✓ Unsure	23.56%	172
TOTAL		730

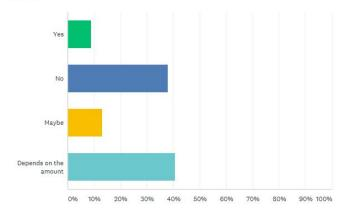
How would you like to be informed about criminal activity on campus? (Check all that apply)

Answered: 724 Skipped: 56



Would you support an increase in your housing fees to implement new security features?

Answered: 738 Skipped: 42



ANSWER CHOICES	 RESPONSES 	•
✓ Yes	8.81%	65
▼ No	37.80%	279
 Maybe 	12.87%	95
 Depends on the amount 	40.51%	299
TOTAL		738

Where to go from here?

- One way windows
- Increased lighting on campus
- Restructure of green coats
- New direction of new assistant chief of police
- New leadership
- Addressing sanctions
- Cultural shifts and MORE